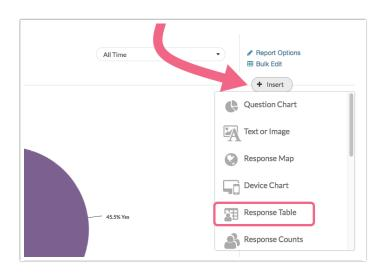
Standard Report: Response Table

Include Individual Responses in the Standard Report

Sometimes the individual responses are as important to understanding your data as the summarized/aggregated data.

 Use the Insert button located between any two report elements to include a grid of your Individual Responses. Select Response Table from the available options.



2. After selecting this option a table of Individual Responses will be added to your report. Here you will see a list of your responses.

Response Tab	le		
Search by ID (e.g.	#123) or question answers	٩	
<u>ID</u> *	Status	Date	
1	Complete	Sep 27, 2017 5:29 PM	View
2	Complete	Nov 13, 2017 5:34 PM	View
3	Complete	Nov 13, 2017 5:34 PM	View
4	Complete	Nov 13, 2017 5:34 PM	View
<u>5</u>	Complete	Nov 13, 2017 5:34 PM	View
<u>6</u>	Complete	Nov 13, 2017 5:34 PM	View

Sort by Column

Your Response Grid can be sorted by the default column headers of ID, Status, and Date. To sort by one of these column headers, click directly on the column header. Click on the column header a second time to sort in the opposite direction.

earch by ID (e.g.	#123) or question answers	٩
<u>ID</u> ▼	Status	Date
1	Complete	Sep 27, 2017 5:29 PM
2	Complete	Nov 13, 2017 5:34 PM
3	Complete	Nov 13, 2017 5:34 PM
4	Complete	Nov 13, 2017 5:34 PM
<u>5</u>	Complete	Nov 13, 2017 5:34 PM
6	Complete	Nov 13, 2017 5:34 PM
<u>Z</u>	Complete	Nov 13, 2017 5:34 PM
8	Complete	Nov 13, 2017 5:34 PM

Customize Grid Columns

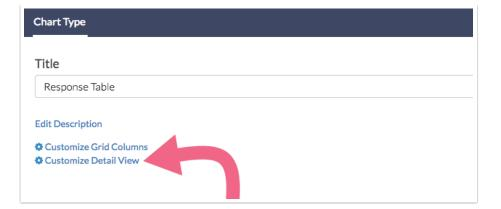
If you wish to customize what is displayed in the grid click the edit link to the right of the Response Table. Next, select the **Customize Grid Columns** link and select **up to 5 fields** to include. Be sure to scroll to the bottom of the window and click **Done** to apply your changes.


Options		
1	Status	
1	Date/Time	
	Comments	
	Response Tags	
	fultiple Choice (Select One) Questions	
M	ultiple Choice (Select One) Questions ultiple Choice (Select One) Questions I. Which do you prefer, cats or dogs?	
о м 1	ultiple Choice (Select One) Questions	
ом И И	ultiple Choice (Select One) Questions 1. Which do you prefer, cats or dogs?	
м Я Я	ultiple Choice (Select One) Questions I. Which do you prefer, cats or dogs? 2. Which pets do you have? (Check all that apply)	
м У 1	ultiple Choice (Select One) Questions I. Which do you prefer, cats or dogs? 2. Which pets do you have? (Check all that apply) 3. How often do you use social media:	
- M	ultiple Choice (Select One) Questions Ultiple Choice (Select One) Questions Ultiple to you prefer, cats or dogs? Ultiple to do you have? (Check all that apply) Ultiple to do you use social media: Cacebook	

Customize Detail View

The **Detail View** refers to the data that is seen if a specific individual response is clicked.

If you wish to customize the data within this view, click **Edit** to the right of the Table and select **Customize Detail View**. All pages and questions will be selected by default. Simply uncheck any questions or pages you wish to exclude from view in the Individual Response.





Limitation

At this time, response tables are not available in report downloads.

Related Articles